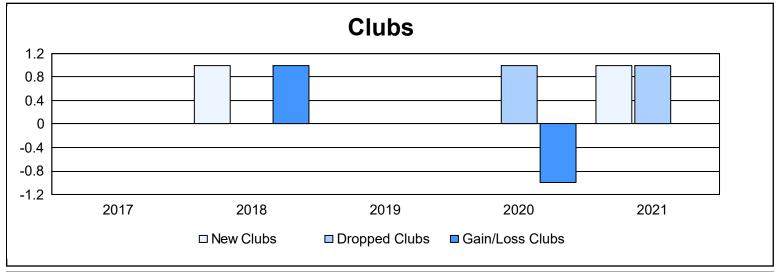
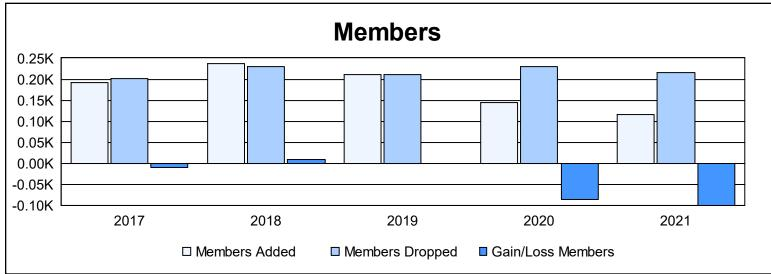
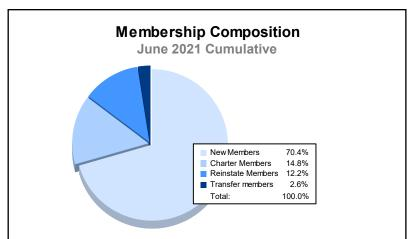
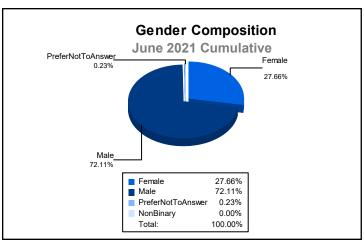
District 5M 7 As of June 2021 Cumulative

Year	New Clubs	Dropped Clubs	Gain/ Loss Clubs	New Members	Charter Members	Reinstate Members	Transfer Members	Total Member Added	Total Members Dropped	Gain/ Loss Members
2016-2017	0	0	0	173	0	10	8	191	201	-10
2017-2018	1	0	1	199	26	7	6	238	229	9
2018-2019	0	0	0	186	3	5	17	211	211	0
2019-2020	0	1	-1	121	0	8	15	144	230	-86
2020-2021	1	1	0	81	17	14	3	115	215	-100
Average	0	0	0	152	9	9	10	180	217	-37









MBR0065 Page 2 of 2 5/10/2022 2:53:42AM